#### 1- Overviews

With the rapid development of the Internet, the threat of network information security is becoming more and more serious, so a variety of information security protection applications are used more and more widely. Whether it is traditional access control equipment (firewall) or a new type of more advanced protection means such as intrusion prevention system (IPS), Unified threat management platform (UTM), Anti-denial service attack system (Anti-DDoS), Anti-span Gateway, Unified DPI Traffic Identification and Control System, and many security devices are deployed in series in the network key nodes, the implementation of the corresponding data security policy to identify and deal with legal / illegal traffic. At the same time, however, the computer network will generate a large network delay or even network disruption in the case of fail over, maintenance, upgrade, equipment replacement and so on in a highly reliable production network application environment, users cannot stand it.

NetTAP® bypass protector manual is researched and developed by Chengdu Shuwei Communication Technology Co., Ltd, which can be used for flexible deployment of various types of serial security equipment while providing high network reliability.

By deploying NetTAP® Smart Bypass Protector:

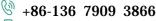
- I Users can flexibly install/uninstall security equipment and will not affect the current network and interrupt;
- NetTAP® bypass Protector manual with intelligent health detection function to real-time monitoring of the normal working state of the serial security device, once the serial security device work exception, the protection will automatically bypass to maintain the normal network communication;
- Selective traffic protection technology can be used to deploy specific traffic cleaning security equipment, encryption technology based on the audit equipment. Effectively carry out the serial access protection for the specific traffic type, unloading the flow handling pressure of the series device:
- I Load Balanced Traffic Protection technology can be used for clustered deployment of secure serial devices to meet the need for serial security in high-bandwidth environments.



Your Network Traffic Visual Control One-stop Provider

\*Specifications subject to change without notice\*

2F, G4 of TianFu Software Park, Chengdu, China



**□** jerry@nettap.com.cn

www.nettap.com.cn



© 2020 NetTAP®. All rights reserved.

NT-MBYP-CHS

## 2- Bypass Switch Advanced Features and Technologies

NetTAP® "SpecFlow" Protection Mode and "FullLink" Protection Mode Technology

**NetTAP®** Fast Bypass Switching Protection Technology

NetTAP® "LinkSafeSwitch" Technology

NetTAP® "WebService" Dynamic Strategy Forwarding/Issue Technology

**NetTAP®** Intelligent Heartbeat Message Detection Technology

**NetTAP®** Definable Heartbeat Messages Technology

NetTAP® Multi-link Load Balancing Technology

**NetTAP®** Intelligent Traffic Distribution Technology


**NetTAP®** Dynamic Load Balancing Technology

NetTAP® Remote Management Technology(HTTP/WEB, TELNET/SSH, "EasyConfig/AdvanceConfig" Characteristic)

## 3- Bypass Switch Protector Configuration Guide

#### **BYPASS Protection Port Module Slot:**

This slot can be inserted into BYPASS protection port module with different speed/port number. By replacing different types of modules, it can support BYPASS protection of multiple 10G/40G/100G links.



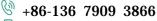


Your Network Traffic Visual Control One-stop Provider

\*Specifications subject to change without notice\*



2F, G4 of TianFu Software Park, Chengdu, China



jerry@nettap.com.cn

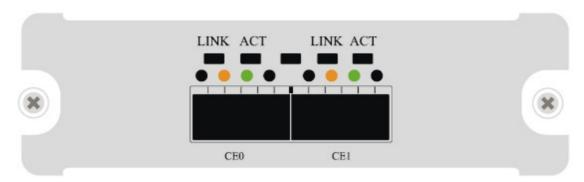
www.nettap.com.cn



© 2020 NetTAP®. All rights reserved.

#### **MONITOR Port Module Slot;**

This slot can be inserted into the MONITOR port module with different speeds/ports. It can support multiple 10G/40G/100G link online serial monitoring device deployment by replacing different models.



#### **Module Selection Rules**

Based on different deployed links and monitoring equipment deployment requirements, you can flexibly choose different module configurations to meet your actual environment needs; please follow the following rules when selecting:

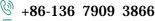
- 1. The chassis components are mandatory and you must select the chassis components before you select any other modules. At the same time, please choose different power supply methods (AC/DC) according to your needs.
- 2. The whole machine supports up to 2 BYPASS module slots and 1 MONITOR module slot; you can't select more than the number of slots to configure. Based on the combination of the number of slots and the module model, the device can support up to four 10GE link protections; or it can support up to four 40GE links; or it can support up to one 100GE link.
  - 3. The module model "BYP-MOD-L1CG" can only be inserted into SLOT1 to work properly.
- 4. The module type "BYP-MOD-XXX" can only be inserted into the BYPASS module slot; the module type "MON-MOD-XXX" can only be inserted into the MONITOR module slot for normal operation.

Your Network Traffic Visual Control One-stop Provider

\*Specifications subject to change without notice\*



2F, G4 of TianFu Software Park, Chengdu, China









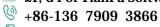
Type of Interface  MGT Interface  Module Slot  Links supporting maximum  Monitor  Full duplex processing ability tuple specific traffic cascade protecting  Cascade protection based on full traffic  Multiple load balancing  Custom heartbeat detecting function  Support Ethernet package independence  BYPASS SWITCH  BYPASS SWITCH  BYPASS SWITCH  BYPASS SWitch without flash  CONSOLE MGT  IP/WEB MGT  SNMP V1/V2C MGT  SNMP V1/V2C MGT  SYSLOG protocol  User authorization  Rated power frequency  Rated input current  Rated power frequency  Rated power frequency  Rated power frequency  Rated power  Rated power  Rated power  100 Device support maximum 4*10GE links or 4*40GE links or 1*100GE links or 1*100G		en Protector Specifications	NT MDVD CVC april 1
Type of Interface    Module Slot   2*BYPASS module slot; 1*MONITOR module slot;   Device support maximum 4*10GE links or 4*40GE links or 1*100GE links or 1*100GE links or 1*100GE monitoring ports or 8*40GE monitoring ports or 2*100GE monitoring ports or 8*40GE monitoring ports or 2*100GE monitoring ports or 8*40GE monitoring ports or 2*100GE monitoring ports;   G40Gbps	Product Modality		
Type of Interface    Module Slot   2*BYPASS module slot; 1*MONITOR module slot;   Device support maximum 4*10GE links or 1*100GE links	· -	MGT Interface	•
Type of Interface  Links supporting maximum  Monitor  Bull duplex processing ability Based on IP/protocol/port five tuple specific traffic cascade protecting  Cascade protection based on full traffic  Multiple load balancing Custom heartbeat detecting function  ByPASS SWITCH BYPASS SWITCH BYPASS SWITCH BYPASS Switch without flash CONSOLE MGT IP/WEB MGT SNMP Y1/V2C MGT SYSLOG protocol User authorization  Based on password authorization/AAA/TACACS+  Rated supply voltage Rated power frequency Rated input current Rated Power  Device support maximum 4*10GE links or 4*40GE links or 1*100GE links Or 1*100GE links Or 1*100GE links Or 1*100GE monitoring ports or 8*40GE monitoring ports or 2*100GE monitoring ports or 8*40GE monitoring ports or 2*100GE monitoring ports or 8*40GE monitoring ports or 2*100GE monitoring ports or 8*40GE monitoring ports or 2*100GE monitoring ports  Support  Support		Madala Clad	
Interface  Links supporting maximum  Monitor  Bevice support maximum 16*10GE monitoring ports or 8*40GE monitoring ports or 2*100GE monitoring ports;  Full duplex processing ability Based on IP/protocol/port five tuple specific traffic cascade protecting Cascade protection based on full traffic  Multiple load balancing Custom heartbeat detecting function  Support  Custom heartbeat detecting support  Support  Support  Support  Support  Support  Support  Function  Support  Supp		Module Slot	
Monitor  Device support maximum 16*10GE monitoring ports or 8*40GE monitoring ports or 2*100GE monitoring ports;  Full duplex processing ability Based on IP/protocol/port five tuple specific traffic cascade protecting Cascade protection based on full traffic Multiple load balancing Custom heartbeat detecting function  Support Ethernet package independence BYPASS SWITCH BYPASS SWITCH BYPASS Switch without flash CONSOLE MGT Support  Support  SNMP V1/V2C MGT Support  TELNET/SSH MGT Support  SYSLOG protocol User authorization Based on password authorization/AAA/TACACS+  Rated supply voltage  AC-220V/DC-48V [Optional]  Rated power frequency SOHZ  Rated input current AC-3A / DC-10A		Links supporting maximum	**
Function Support Syslog protocol Support Syslog protocol Support Support Syslog protocol Support Support Syslog protocol Support Support Support Syslog protocol Support Support Support Syslog protocol Support Support Support Support Syslog protocol Support Sup			
Full duplex processing ability Based on IP/protocol/port five tuple specific traffic cascade protecting Cascade protection based on full traffic Multiple load balancing Custom heartbeat detecting function  Support  Support		Monitor	
Based on IP/protocol/port five tuple specific traffic cascade protecting  Cascade protection based on full traffic  Multiple load balancing  Custom heartbeat detecting function  Support Ethernet package independence  BYPASS SWITCH  BYPASS SWITCH  BYPASS Switch without flash  CONSOLE MGT  IP/WEB MGT  SNMP V1/V2C MGT  SNMP V1/V2C MGT  TELNET/SSH MGT  SYSLOG protocol  User authorization  Based on password authorization/AAA/TACACS+  Rated supply voltage  Rated power frequency  Rated input current  Rated Power  Support  Supp		Full dupley processing chility	
tuple specific traffic cascade protecting  Cascade protection based on full traffic  Multiple load balancing  Custom heartbeat detecting function  Support Ethernet package independence  BYPASS SWITCH  BYPASS Switch without flash  CONSOLE MGT  IP/WEB MGT  SNMP V1/V2C MGT  TELNET/SSH MGT  SYSLOG protocol  User authorization  Electrical  Electrical  tuple specific traffic cascade Support  S			040Gbps
Function  Support Ethernet package independence BYPASS SWITCH  BYPASS Switch without flash  CONSOLE MGT  IP/WEB MGT  Support  SNMP V1/V2C MGT  Support  SNMP V1/V2C MGT  Support  SYSLOG protocol  User authorization  Based on password authorization/AAA/TACACS+  Rated supply voltage  Rated power frequency  SOHZ  Rated input current  Rated Power  100W		•	Support
Cascade protection based on full traffic  Multiple load balancing Custom heartbeat detecting function  Support  Support  Support  Support  Support  Support  BYPASS SWITCH  BYPASS Switch without flash CONSOLE MGT  IP/WEB MGT SNMP V1/V2C MGT SNMP V1/V2C MGT SYSLOG protocol User authorization  Electrical  Electrical  Cascade protection based on Support  Syslog protocol User authorization Based on password authorization/AAA/TACACS+  Rated supply voltage  AC-220V/DC-48V [Optional]  Rated power frequency  Rated input current  AC-3A / DC-10A  Rated Power			Support
Function  Support Ethernet package independence  BYPASS SWITCH  BYPASS SWITCH  BYPASS Switch without flash  CONSOLE MGT  IP/WEB MGT  Support  SNMP V1/V2C MGT  Support  TELNET/SSH MGT  Support  SYSLOG protocol  User authorization  Based on password authorization/AAA/TACACS+  Rated supply voltage  AC-220V/DC-48V [Optional]  Rated power frequency  Fated input current  AC-3A / DC-10A  Rated Power  100W			Support
Multiple load balancing Custom heartbeat detecting function  Function  Support Ethernet package independence BYPASS SWITCH BYPASS Switch without flash CONSOLE MCT IP/WEB MCT Support SNMP V1/V2C MCT Support  TELNET/SSH MCT Support  SYSLOG protocol User authorization Based on password authorization/AAA/TACACS+ Rated supply voltage Rated power frequency Rated input current Rated Power  Multiple load balancing Support SYSLOG protocol Support Support Support Support SYSLOG protocol Support Supp		_	Support
Function  Function  Custom heartbeat detecting function  Support Ethernet package independence  BYPASS SWITCH  BYPASS Switch without flash  CONSOLE MGT  IP/WEB MGT  SNMP V1/V2C MGT  SUPPORT  SUPPORT  SNMP V1/V2C MGT  Support  SYSLOG protocol  User authorization  Based on password authorization/AAA/TACACS+  Rated supply voltage  Rated power frequency  Rated input current  Rated Power  Support  Sup			Support
Function  Function  Support Ethernet package independence  BYPASS SWITCH  BYPASS Switch without flash  CONSOLE MGT  IP/WEB MGT  Support  SNMP V1/V2C MGT  TELNET/SSH MGT  SYSLOG protocol  User authorization  Based on password authorization/AAA/TACACS+  Rated supply voltage  Rated power frequency  Rated input current  Rated Power  Support  SYSLOG protocol  Support  Support  SYSLOG protocol  Support  AC-220V/DC-48V [Optional]  Rated Power  100W			
Function  Support Ethernet package independence  BYPASS SWITCH  BYPASS Switch without flash  CONSOLE MGT  IP/WEB MGT  Support  SNMP V1/V2C MGT  TELNET/SSH MGT  SYSLOG protocol  User authorization  Based on password authorization/AAA/TACACS+  Rated supply voltage  Rated power frequency  Rated input current  Rated Power  Support  SySLOG protocol  Based on password authorization/AAA/TACACS+  AC-220V/DC-48V [Optional]  Rated power frequency  Rated input current  AC-3A / DC-10A  Rated Power		· ·	Support
independence  BYPASS SWITCH  Support  BYPASS Switch without flash  CONSOLE MGT  IP/WEB MGT  Support  SNMP V1/V2C MGT  TELNET/SSH MGT  Support  SYSLOG protocol  User authorization  Based on password authorization/AAA/TACACS+  Rated supply voltage  Rated power frequency  Rated input current  Rated Power  Support  Suppo	Function		Support
BYPASS SWITCH BYPASS Switch without flash CONSOLE MGT Support IP/WEB MGT Support SNMP V1/V2C MGT Support TELNET/SSH MGT SYSLOG protocol User authorization Based on password authorization/AAA/TACACS+ Rated supply voltage Rated power frequency Rated input current Rated Power AC-3A / DC-10A Rated Power BYPASS SWITCH Support Sup	Function	1	
BYPASS Switch without flash CONSOLE MGT Support IP/WEB MGT Support SNMP V1/V2C MGT Support TELNET/SSH MGT Support SYSLOG protocol User authorization Based on password authorization/AAA/TACACS+ Rated supply voltage Rated power frequency Rated input current Rated Power 100W			Support
CONSOLE MGT Support  IP/WEB MGT Support SNMP V1/V2C MGT Support  TELNET/SSH MGT Support SYSLOG protocol User authorization Based on password authorization/AAA/TACACS+  Rated supply voltage AC-220V/DC-48V [Optional] Rated power frequency FoHZ Rated input current AC-3A / DC-10A Rated Power 100W			
IP/WEB MGT Support SNMP V1/V2C MGT Support TELNET/SSH MGT Support SYSLOG protocol User authorization Based on password authorization/AAA/TACACS+ Rated supply voltage AC-220V/DC-48V [Optional] Rated power frequency SOHZ Rated input current AC-3A / DC-10A Rated Power 100W			
SNMP V1/V2C MGT TELNET/SSH MGT Support SYSLOG protocol User authorization Based on password authorization/AAA/TACACS+ Rated supply voltage AC-220V/DC-48V [Optional] Rated power frequency Fated input current Rated Power 100W		IP/WEB MGT	**
TELNET/SSH MGT Support SYSLOG protocol User authorization Based on password authorization/AAA/TACACS+ Rated supply voltage AC-220V/DC-48V [Optional] Rated power frequency Fated input current Rated Power 100W		SNMP V1/V2C MGT	
User authorization Based on password authorization/AAA/TACACS+  Rated supply voltage AC-220V/DC-48V [Optional]  Rated power frequency 50HZ  Rated input current AC-3A / DC-10A  Rated Power 100W		TELNET/SSH MGT	
Rated supply voltage AC-220V/DC-48V [Optional]  Rated power frequency 50HZ  Rated input current AC-3A / DC-10A  Rated Power 100W		SYSLOG protocol	Support
Electrical Rated power frequency 50HZ Rated input current AC-3A / DC-10A Rated Power 100W		User authorization	Based on password authorization/AAA/TACACS+
Rated input current AC-3A / DC-10A Rated Power 100W	Electrical	Rated supply voltage	AC-220V/DC-48V [Optional]
Rated input current AC-3A / DC-10A Rated Power 100W		Rated power frequency	50HZ
		Rated input current	AC-3A / DC-10A
		Rated Power	100W
Working Temperature   0 − 50 °C	Environment	Working Temperature	0 − 50 °C
Environment Storage temperature -20-70°C		Storage temperature	- <b>20-70</b> ℃
Working humidity 10%-95%, No condensation		Working humidity	10%-95%, No condensation
Console configuration RS232 interface,115200,8,N,1	User configuration	Console configuration	RS232 interface,115200,8,N,1
Out of band MGT interface 1*10/100/1000M Ethernet interface		Out of band MGT interface	1*10/100/1000M Ethernet interface
Password authorization Support		Password authorization	Support
Chassis Height Chassis space (U) 1U 19 inch,485mm*44.5mm*350mm	Chassis Height	Chassis space (U)	1U 19 inch,485mm*44.5mm*350mm

Your Network Traffic Visual Control One-stop Provider

\*Specifications subject to change without notice\*



2F, G4 of TianFu Software Park, Chengdu, China

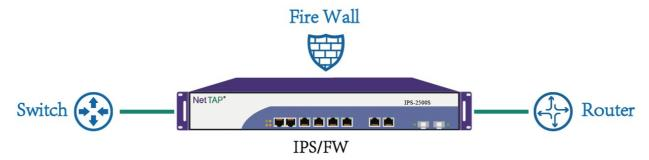







- 5- Bypass Switch Protector Application(as following)
- 5.1 The Risk of Inline Security Equipment (IPS / FW)

The following is a typical IPS (Intrusion Prevention System), FW (Firewall) deployment mode, IPS / FW is deployed in series to the network equipment (routers, switches, etc.) between the traffic through the implementation of security checks, according to the corresponding security policy to determine the release or blocking the corresponding traffic, to achieve the effect of security defense.



At the same time, we can observe IPS / FW as a serial deployment of the equipment, usually deployed in the key location of the enterprise network to implement serial security, the reliability of its connected devices directly affect the overall enterprise network availability. Once the serial devices overload, crash, software updates, policy updates, etc., the entire enterprise network availability will be greatly affected. At this point, we only through the network cut, physical bypass jumper can make the network to be restored, seriously affecting the reliability of the network. IPS / FW and other serial devices on one hand improve the deployment of enterprise network security, on the other hand also reduces the reliability of enterprise networks, increasing the risk of the network is not available.

#### 5.2 Inline Link Series Equipment Protection



Your Network Traffic Visual Control One-stop Provider

\*Specifications subject to change without notice\*



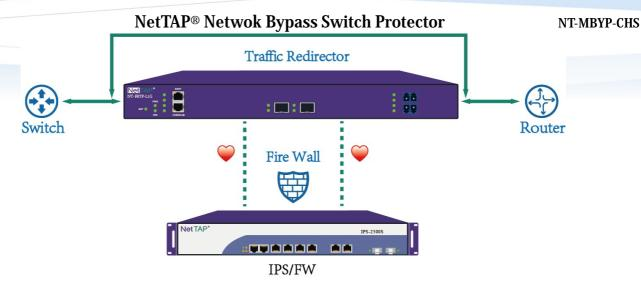
2F, G4 of TianFu Software Park, Chengdu, China



ierry@nettap.com.cn



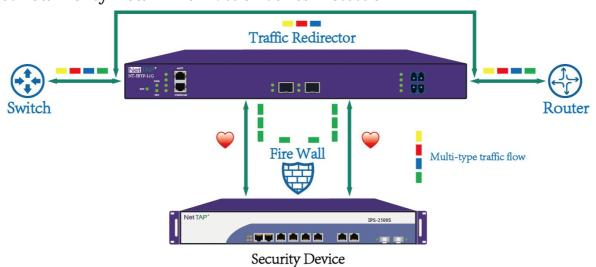




NetTAP® "Bypass Protector" is deployed in series between network devices (routers, switches, etc.), and the data flow between network devices no longer leads directly to IPS / FW, NetTAP "bypass protector" to IPS / FW, when the IPS / FW due to overload, crash, software updates, policy updates and other conditions of failure, the "bypass switch" through intelligent heartbeat message detection Function of the timely discovery, and thus skip the faulty device, without interrupting the premise of the network, the rapid network equipment directly connected to protect the normal communication network; when the IPS / FW failure recovery, but also through intelligent heartbeat packets Detection of timely detection of the function, the original link to restore the security of enterprise network security checks.

NetTAP® "bypass switch" has a powerful intelligent heartbeat message detection function, the user can customize the heartbeat interval and the maximum number of retries, through a custom heartbeat message on the IPS / FW for health testing, such as send the heartbeat check message to the upstream / downstream port of IPS / FW, and then receive from the upstream / downstream port of IPS / FW, and judge whether the IPS / FW is working normally by sending and receiving the heartbeat message.

#### 5.3 "SpecFlow" Policy Flow Inline Traction Series Protection



Your Network Traffic Visual Control One-stop Provider

\*Specifications subject to change without notice\*

2F, G4 of TianFu Software Park, Chengdu, China

<u>+86-136 7909 3866</u>

□ jerry@nettap.com.cn⊕ www.nettap.com.cn



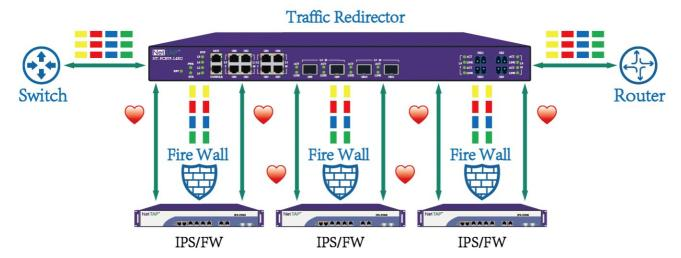


NT-MBYP-CHS

When the security network device only needs to deal with the specific traffic in series security protection, through the NetTAP® "bypass Protector" traffic per-processing function, through the traffic screening strategy to connect the security device "Concerned "traffic is sent back directly to the network link, and the" concerned traffic section "is traction to the in-line safety device to perform safety checks. This will not only maintain the normal application of the safety detection function of the safety device, but also reduce the inefficient flow of the safety equipment to deal with the pressure; at the same time, the "bypass protector" can detect the working condition of the safety device in real time. The safety device works abnormally bypasses the data traffic directly to avoid disruption of network service.

The NetTAP® Traffic Bypass Protector can identify traffic based on the L2-L4 layer header identifier, such as VLAN tag, source / destination MAC address, source IP address, IP packet type, transport layer protocol port, protocol header key tag, and so on. A variety of matching conditions flexible combination can be defined flexibly to define the specific traffic types that are of interest to a particular security device and can be widely used for the deployment of special security auditing devices (RDP, SSH, database auditing, etc.).

## 5.4 Load balanced Series Protection



The NetTAP® "bypass switch" is deployed in series between network devices (routers, switches, etc.). When a single IPS / FW processing performance is not sufficient to cope with network link peak traffic, The traffic load balancing function of the protector, the "bundling" of multiple IPS / FW cluster processing network link traffic, can effectively reduce the single IPS / FW processing pressure, improve the overall processing performance to meet the high bandwidth of the deployment environment Claim.

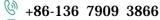
NetTAP® "bypass switch" has a powerful load balancing function, according to the frame VLAN tag, MAC information, IP information, port number, protocol and other information on the Hash load balancing distribution of traffic to ensure that each IPS / FW received data flow Session integrity.

#### Your Network Traffic Visual Control One-stop Provider

\*Specifications subject to change without notice\*



2F, G4 of TianFu Software Park, Chengdu, China



ierry@nettap.com.cn





NT-MBYP-CHS

## 5.5 Multi-series Inline Equipment Flow Traction Protection (Change Serial Connection to **Parallel Connection**)

In some key links (such as Internet outlets, server area exchange link) location is often due to the needs of security features and the deployment of multiple in-line security testing equipment (such as firewall, anti-DDOS attack equipment, WEB application firewall, intrusion prevention Equipment, etc.), multiple security detection equipment at the same time in series on the link to increase the link of a single point of failure, reducing the overall reliability of the network. And in the above-mentioned security equipment on-line deployment, equipment upgrades, equipment replacement and other operations, will cause the network for a long time service interruption and a larger project cut action to complete the successful implementation of such projects.

By deploying the "bypass switch" in a unified manner, the deployment mode of multiple security devices connected in series on the same link can be changed from "physical concatenation mode" to "physical concatenation, logical concatenation mode" The link on the link of a single point of failure to improve the reliability of the link, while the "bypass switch" on the link flow on demand traction, to achieve the same flow with the original mode of safe processing effect.

More than one security device at the same time in series deployment diagram:



#### **Bypass Switch Deployment Diagram:**

# Traffic Redirector Switch Router Fire Wall Fire Wall Fire Wall Flow Path WAF Anti DDOS IPS/FW

Your Network Traffic Visual Control One-stop Provider

\*Specifications subject to change without notice\*



2F, G4 of TianFu Software Park, Chengdu, China



+86-136 7909 3866 ierry@nettap.com.cn



www.nettap.com.cn

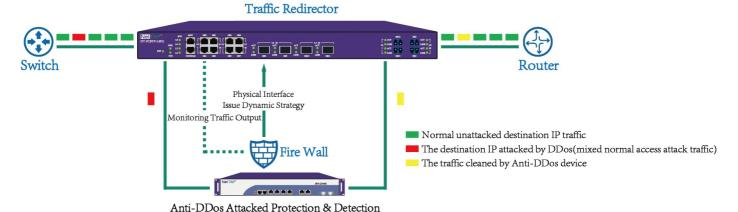


© 2020 NetTAP®. All rights reserved.

NT-MBYP-CHS

4.6 Based on the Dynamic Strategy of Traffic Traction Security Detection Protection

"Bypass Protector" Another advanced application scenario is based on the dynamic strategy of traffic traction security detection protection applications, the deployment of the way as shown below:



Take the "Anti-DDoS attack protection and detection" security testing equipment, for example, through the front-end deployment of "bypass Protector" and then anti-DDOS protection equipment and then connected to the "bypass Protector", in the usual "Traction protector "to the full amount of traffic wire-speed forwarding at the same time the flow mirror output to the" anti-DDOS attack protection device ", once detected for a server IP (or IP network segment) after the attack," anti-DDOS attack protection device " will generate the target traffic flow matching rules and send them to the "bypass Protector" through the dynamic policy delivery interface. The "bypass Protector" can update the "traffic traction dynamic" after receiving the dynamic policy rules Rule pool "and immediately" rule hit the attack server traffic "traction to the" anti-DDoS attack protection and detection "equipment for processing, to be effective after the attack flow and then re-injected into the network.

The application scheme based on the "bypass Protector" is easier to implement than the traditional BGP route injection or other traffic traction scheme, and the environment is less dependent on the network and the reliability is higher.

"Bypass Protector" has the following characteristics to support dynamic policy security detection protection:

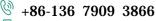
- 1, "Bypass Protector" to provide outside the rules based on WEBSERIVCE interface, easy integration with third-party security devices.
- 2, "Bypass Protector" based on the hardware pure ASIC chip forwarding up to 10Gbps wirespeed packets without blocking switch forwarding, and "traffic traction dynamic rule library" regardless of the number.
- 3, "Bypass protector" built-in professional BYPASS function, even if the protector itself failure, can also bypass the original serial link immediately, does not affect the original link of normal communication.

#### Your Network Traffic Visual Control One-stop Provider

\*Specifications subject to change without notice\*



2F, G4 of TianFu Software Park, Chengdu, China



ierry@nettap.com.cn

www.nettap.com.cn



## 6- Order Information

Product Model	Function parameters		
Chassis(Host)			
NT-MBYP-CHS	1U standard 19-inch rackmount; maximum power consumption 250W; modular BYPASS protector host; 2 BYPASS module slots; 1 MONITOR module slot; AC and DC optional;		
BYPASS MODULE			
BYP-MOD-L2XG (LM/SM)	Supports 2-way 10GE link serial protection, 4*10GE interface, LC connector; built-in optical transceiver; optical link single/multimode optional, supports 10GBASE-SR/LR;		
BYP-MOD-L2QXG (LM/SM)	Supports 2-way 40GE link serial protection, 4*40GE interface, LC connector; built-in optical transceiver; optical link single/multimode optional, supports 40GBASE-SR4/ LR4;		
BYP-MOD-L1CG (LM/SM)	Supports 1 channel 100GE link serial protection, 2*100GE interface, LC connector; built-in optical transceiver; optical link single multimode optional, supports 100GBASE-SR4/LR4;		
MONITOR MODULE			
MON-MOD-L16XG	16*10GE SFP+ monitoring port module; no optical transceiver module;		
MON-MOD-L8XG	8*10GE SFP+ monitoring port module; no optical transceiver module;		
MON-MOD-L2CG	2*100GE QSFP28 monitoring port module; no optical transceiver module;		
MON-MOD-L8QXG	8* 40GE QSFP+ monitoring port module; no optical transceiver module;		

Your Network Traffic Visual Control One-stop Provider

\*Specifications subject to change without notice\*



2F, G4 of TianFu Software Park, Chengdu, China

